

Product of Australia

# Note Names

### Contents

Worksheet 1	First Notes
Worksheet 2	Colour and copy large notes for small hands. Alphabet Notes
Worksheet 3	Completing note names in alphabetical order, then scrambled.  Tracing and Drawing C's
Worksheet 4	Getting to know where the five C's are Wherever there's a C you find an ACE
Worksheet 5	Tracing and drawing A C E in different positions on the staff.  Mystery Word
Worksheet 6	Puzzle. Extra notes have been written in to make up a 'missing' word.  Match Them Up
Worksheet 7	Draw lines between groups of letters and notes.  Music Cross Word
Worksheet 8	The notes are given as the clues to the crossword.  Hidden Story 1
Worksheet 9	A story with letters missing. The clues are notes written in the treble.  Hidden Story 2
Worksheet 10	A story with letters missing. The clues are notes written in the bass.  Word Transfer 1
Worksheet 10	Re-write words using notes on lines or in spaces as required. All in the trebl
Worksheet 11	Word Transfer 2
Worksheet 12	Re-write words using notes on lines or in spaces as required. All in the bass. Keyboard Knowledge
Worksheet 13	Notes are drawn on a keyboard and must be transferred to a stave.  Information Sheet

Names of all the notes used in these worksheets.

Copyright © Beatrice Wilder 2002 Published in 2002 by **Music Fun** 

P.O. Box 342 Katoomba NSW 2780 19 Millyard Lane Katoomba 2780


Phone: (02) 4782 3073

Email: info@musicfun.com.au Web: www.musicfun.com.au



Name	
------	--

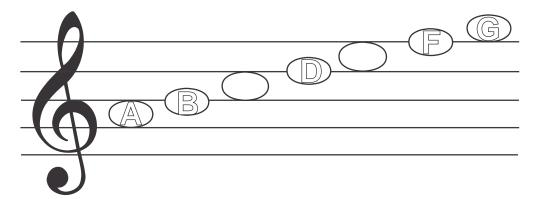
# First Notes

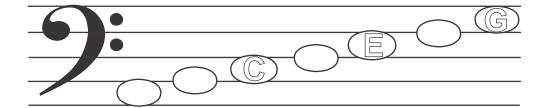


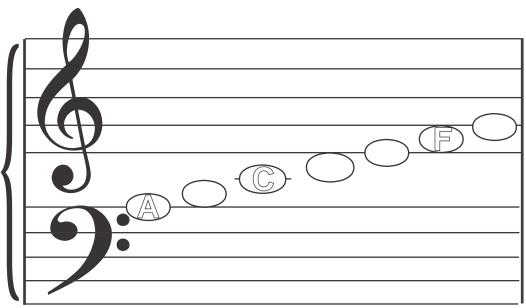


### ALPHABET NOTES

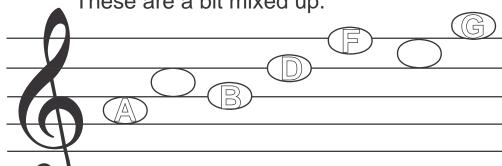
Colour and complete the letter names of these notes



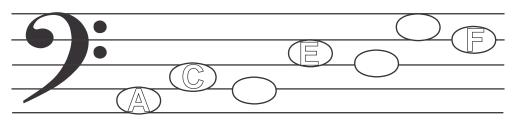




These are a bit mixed up.



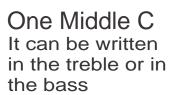
Write the correct letters in these notes...






# **Tracing and Drawing Cs:**








Two C's in Spaces Remember which spaces they are



Three C's on Lines
All are on leger lines



If it is not a C cross it out.
If it is a C, trace it.

•	The note this bird is singing is C. draw the C that you think it might be.	Draw the C that you might reach if you sang in a very deep voice.	Draw the lowest C that this lion's voice might reach.	Draw middle C in the bass.	This cat is angry. Draw the C that it might meow at.	Draw the C that you might reach if you sang in a very high voice.
					meow at:	



Worksheet 4


Wherever there's a C you can find an ACE





Trace the letters that turn the C into an ACE.


Trace them in the treble and in the bass.



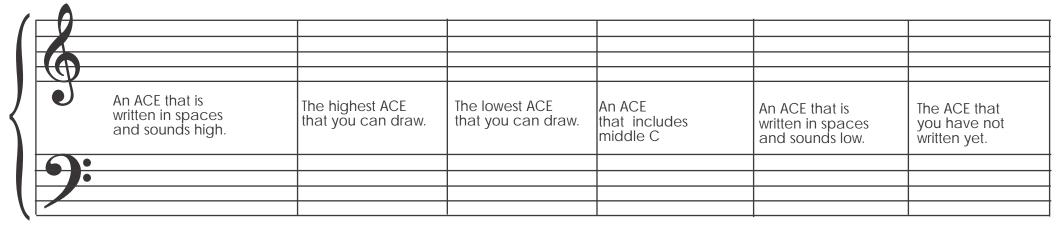
Here are some Cs for you to trace. Can you turn two of them into ACEs?

in the treble. Can you trace it and find another

Name .....



#### Draw these ACEs:

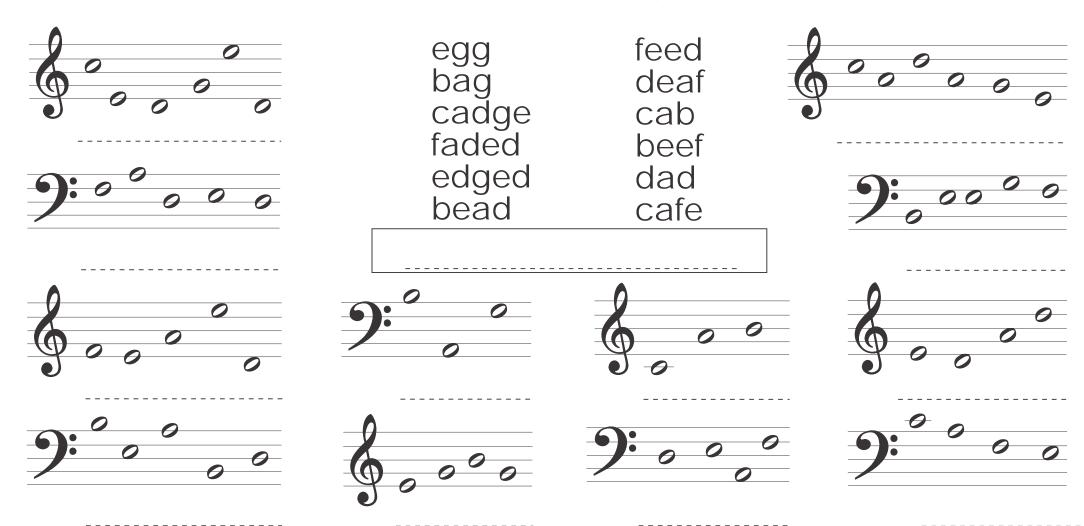




Name	
------	--

# Mystery Word

All the words used are in the middle of this page, but there are some hidden extra letters in these words. Write the correct words under the notes. Then write all the extra letters in the middle. They spell the mystery word.







#### Name .....

# Match Them Up

Use lines to join each group of blocks with a matching group of notes.






Worksheet 7

### Music Cross Word

#### Across

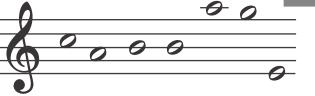




















Name
------

## Hidden Story 1

Some of the letters A B C D E F and G have been left out of this story. You can find them in the proper order on the staves below. See if you can fill them in and complete the story. Use a very sharp pencil and write neatly.





Name	
------	--

## Hidden Story 2

Some of the letters A B C D E F and G have been left out of this story. You can find them in the proper order on the staves below. See if you can fill them in and complete the story. Use a very sharp pencil and write neatly.






Worksheet 10

### **Word Transfer 1**


All these words are written using only notes that are in spaces.
Can you figure out what the words are,
and then write them again, using only notes that are on lines?













The word is: -----





The word is: -----







The word is: -----


All these words are written using only notes that are on lines. Can you figure out what the words are, and then write them again, using only notes that are in spaces?

Name .....





The word is: ----






The word is:





The word is: ----





The word is:



Worksheet 11

### **Word Transfer 2**

Name						• • •										• •			
------	--	--	--	--	--	-------	--	--	--	--	--	--	--	--	--	-----	--	--	--


All these words are written using only notes that are in spaces. Can you figure out what the words are, and then write them again, using only notes that are on lines?






The word is: -----






The word is: -----






The word is:







The word is:


All these words are written using only notes that are on lines. Can you figure out what the words are, and then write them again, using only notes that are in spaces?






The word is: -----





The word is: -----





The word is: -----



9:

The word is: -----




Name
------

### Keyboard Knowledge

Place the notes drawn on the keyboard into their correct positions on the staves.

Draw cross out the notes as you use them.










Draw a circle around any semibreve (whole note) that is also an A. Underline the minim (half note) that is also a D.




Worksheet 13


### Information Sheet







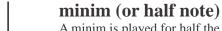
Australian Children Eat Greens



#### The notes used in these worksheets are:

#### semibreve (or whole note)

The semibreve is the longest note in O general use.



A minim is played for half the time of a semibreve.

#### crotchet (or quarter note) A crotchet is played for half of the time

of a minim.

#### quaver (or eighth note) A quaver is played for half of the time of a crotchet.





